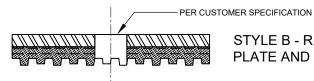
LOAD PATH

REV.:5 | 3/11/22

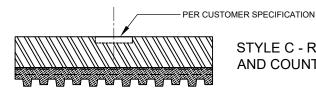
119R-103594

REV. DESCRIPTION DATE BY

STYLE A - STEEL PLATE BONDED BETWEEN RIBBED AND SINGLE SIDED PADS



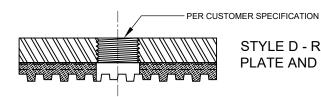
STYLE B - RIBBED WITH LOAD PLATE AND HOLE



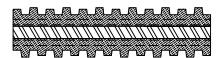
STYLE C - RIBBED WITH LOAD PLATE AND COUNTER- BORED HOLE



*THIS HEIGHT BASED ON TWO PADS. FOR EACH ADDITIONAL PAD COMBINED, ADD 3/8"



STYLE D - RIBBED WITH LOAD PLATE AND TAPPED HOLE



STYLE E - GALVANIZED STEEL SHIM PLATE BONDED BETWEEN MULTIPLE RIBBED PADS

NOTES:

- 1) FINISH INDUSTRIAL GRADE ENAMEL (STYLE A THRU D).
- 2) CUSTOM SIZES AND HOLE LOCATIONS AVAILABLE UPON REQUEST.
- PAD PATTERN MAY DIFFER.

SALES ORDER:

OTHER MATERIALS, COMPOUNDS, OR FINISHES WITH EQUAL OR SUPERIOR PROPERTIES MAY BE SUBSTITUTED AS THEY BECOME AVAILABLE.



CERTIFIED FOR:

JOB NAME:

CUSTOMER:

CUSTOMER P.O.:

MODEL SP-NR 20-4050 LBS. ELASTOMERIC ISOLATION PAD BONDED TO STEEL PLATE STYLE A THRU E



NONE
SHEET:
1 OF 1
DRAWING NO.:



REVISION

WER OF TOGETHER

Bloomingdale, NJ 07403 Houston, TX 77041